

Vehicle Cleaning Products

Longest Lasting and Most Reliable Pumps and Accessories



Product Quality, Reliability and Support You Expect

www.catpumps.com

Outruns, Outlasts and Outperforms the Competition.

Maximize Uptime with Cat Pumps

Car Wash professionals depend on their equipment to be up and running so they can take care of their customers and maximize their return on investment. This is why market leaders continue to trust Cat Pumps to keep them open for business. Buying a cheaper pump may seem like a way to save a few dollars, but cutting corners by reducing quality proves more costly in the long run. For over 50 years, Cat Pumps has provided high-quality pumps and systems that are valued for long life and ease-of-maintenance. The lowest cost-of-ownership and industry-leading reliability are two reasons why Cat Pumps is the #1 pump in Car Washes worldwide — a market position reinforced with every product shipped and installed.

Cat Pumps Benefits

Technical Support

Cat Pumps expertise is there to help when needed. Customers can talk directly to knowledgeable technicians, and the website is available 24/7 for informational videos, comprehensive data sheets, service manuals and FAQs.

Availability

Cat Pumps backs its quality products with unparalleled delivery and service. Parts and pumps are on the shelf for 24-hour shipping. A comprehensive, highly-trained distributor network provides expert sales, field service and support at the level you expect from a world product leader.

Easy and Minimal Maintenance

Our superior design, including our proprietary seal and valve kits, makes maintenance easy. Customers in every market tell us how seldom they need to service Cat Pumps equipment.

Cat Pumps Advantage


- · Higher productivity and less downtime
- Fewer repairs and less maintenance costs
- Greater confidence in equipment performance
- Service parts and pumps stocked for 24-hour shipping
- Excellent customer and technical support



The most popular car wash pumps in North America. Cat Pumps is #1 for a reason: dependability you can count on.

Built for Dependable Performance

Quality is evident in every detail of Cat Pumps products — built to be the longest-lasting and most dependable available.




- 1 Stainless steel valves, seats and springs provide corrosionresistance, positive seating and long life.
- 2 Specially formulated, Cat Pumps exclusive high-pressure seals offer unmatched performance and seal life.
- Precision-polished, solid ceramic plungers provide maximum resistance to corrosion and abrasion, extending seal life.
- 100% wet seal design adds to service life by allowing pumped fluids to cool and lubricate the elastomers on both sides.
- 5 The high-strength stainless steel plunger rods have a 360° supported crosshead providing uncompromising plunger rod alignment.
- 6 Matched oversized connecting rods are made of highstrength material with exceptional bearing quality.
- Oversized ball bearings or tapered roller bearings provide extended bearing life.
- 8 High-strength, lightweight die cast aluminum crankcase with splash oil design allows operation at speeds as low as 100 rpm.

Applications

- Self-Serve
- Automatic
- Prep Unit
- Detailing
- Rocker Panel Blasting
- Under Carriage Wash

- Truck Wash
- Heavy Equipment Wash
- High Pressure Rinse
- High Pressure Wash
- Wheel Blasting



Plunger Pumps



Direct Drive Model 5CP6190BH73

Plunger Pumps, Direct Drive, Bell Housing

Bell housing and flex coupler offer direct drive option for select models

	Maximum Flow Maximum Pressure		Pressure	Pump	
Pump Model	gpm	lpm	psi	bar	rpm
340, 340B	4	15	1800	124	1725
5CP2140WCS, 5CP2140BCS	4	15	2500	172	1725
350, 350B	5	19	1500	103	1725
5CP2150W, 5CP2150B	5	19	2000	138	1725
5CP6120	7.4	28	1200	83	1725
56	8	30	2500	172	1760
5CP6180CSS	8.2	31	1500	103	1750
5CP6190	10	38	1200	83	1750
7CP6110CS	10.5	40	2000	138	1750

* Brake Horse Power (BHP) = gpm x psi / 1460

Direct-Drive Mounting Components

Pump Model	Motor Frame	Bell Housing Assembly	Flex Coupling Assembly
	56C-145TC	76056.5FR	8260
340, 340B, 350, 350B	182/184TC	76184.5FR	8230
	213/215TC	76215.5FR	8275
	56C-145TC	76056.5CP	8261
	143/145TC	76056.5CP	8260
5CP Series	182/184TC	76184.5CP	8230
SCP Series	213/215TC	76215.5CP	8275
	254/256TC	76256.5CP	8217
	182/184TC	76184.7FR	8370
56	213/215TC	76215.7FR	8375
	254/256TC	76256.7FR	8380
	182/184TC	76184.7CP	8370
7CP6110CS	213/215TC	76215.7CP	8375
	254/256TC	76256.7CP	8380

Note: Contact Cat Pumps for complete motorized pump units (pump, motor, bell housing and flexible coupling)

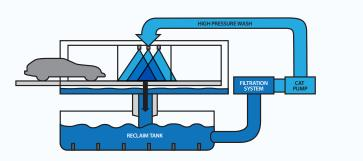
Proven Dependability with Reclaim Water

For decades, thousands of Cat Pumps systems have been reliably used with reclaim systems, pumping fluids with particle sizes to 50 micron. Car wash reclaim systems typically operate in the 5 - 50 micron range, with the majority running 5 - 25 micron range. The water quality and type of particulate does have a direct effect on pump life. As particle size increases, there is a potential decrease in pump life. Consequently, we recommend the following specifications to maintain performance and achieve maximum pump life:

Particle size - not to exceed 50 micron

Bell Housings and Flexible Couplings

- TSS not to exceed 50 ppm
- pH maintained between 5 and 9
- Sediment pits cleaned regularly
- Reclaim filtration system must be operated and maintained according to requirements provided by manufacturer



Plunger & Piston Pumps

Plunger Pumps, Belt Drive

Belt drive pumps offer the flexibility to size pulleys to create a precise rpm for the desired flow.

	Maximum Flow		Maximum	Pressure	Pump
Pump Model	gpm	lpm	psi	bar	rpm
310, 310B, 310BQ	4	15	2200	152	950
5CP2120W,	4	15	2500	172	950
5CP2120B	5	19	2000	138	1188
530	5	19	2500	172	1100
5CP6190	8	30	1450	100	1450
5CP6180CSS	8.2	31	1500	103	1750
1050	10	38	2200	152	958
7CP6170	11	41.6	2000	138	1450
1050	12	45.4	1800	124	1150
1530	15.6	59	1500	103	1450
1540E	18	68	1200	83	1100
2510	20	76.0	2000	138	1450
2530	25	95.0	1200	83	1025
3535	36	136	1200	83	800
3545	45	170	1000	69	765
6760	60	227	1200	83	520



Model 310

* Brake Horse Power (BHP) = gpm x psi / 1460

Piston Pumps, Belt Drive

Piston Pumps offer a unique "Uniflow Design" which is capable of up to 19 feet of suction head.

	Maximum Flow		Maximum	Pressure	Pump			
Pump Model	gpm	lpm	psi	bar	rpm			
430	5	19	1000	69	1040			
623	6	23	1200	83	850			
820	10	38	1000	69	940			
390	12	45.4	600	41.4	1200			
1010	13	49	700	48	900			
6040	40	151	1500	103	500			
6020	60	227	1000	69	500			
* Brake Horse Power (BHP) = gpm x psi / 1460								



Model 820

"B" Series Washout Resistant Manifolds

The "B" Series was developed for car wash applications where persistent manifold washout problems exist. Field proven in the most demanding car washes for significant improvement in pump service life.

- Superior corrosion-resistant alloy
- Chrome-plated finish provides wear and discoloration protection
- Lifetime warranty against washout and freezing in self-service or prep unit car wash applications. See Cat Pumps Limited Warranty Statement.

Available Models: 310B, 340B, 350B, 5CP2120B, 5CP2140BCS, 5CP2150B

"Q" Series Quiet Option

The "Q" option is designed for applications where a reduced sound level is desirable. Through the use of special materials, "Q" series pumps produce 67% less acoustic energy which results in a significant perceptible noise reduction. The "Q" option is currently available in the model 310BQ. Contact Cat Pumps for more information.



Models 310B and 5CP2120B

Accessories



7032



7537

Pressure Regulators (CPC Series)

Primary pressure control


	Flow	Range	Pressure	Range
Model	gpm	lpm	psi	bar
7001	0.5 - 5	1.9 - 19	100 - 1000	6.9 - 69
7002	0.5 - 5	1.9 - 19	500 - 2000	35 - 138
7003	0.5 - 5	1.9 - 19	1500 - 3000	103 - 207
7011	1 - 10	3.8 - 38	100 - 1000	6.9 - 69
7012	1 - 10	3.8 - 38	500 - 2000	35 - 138
7013	1 - 10	3.8 - 38	1500 - 3000	103 - 207
7021	2.5 - 25	9.5 - 95	100 - 1000	6.9 - 69
7022	2.5 - 25	9.5 - 95	500 - 2000	35 - 138
7023	2.5 - 25	9.5 - 95	1500 - 3000	103 - 207
7031	3.5 - 35	13.2 - 132	250 - 1000	18-69
7032	3.5 - 35	13.2 - 132	1000 - 2000	69 - 138
7033	3.5 - 35	13.2 - 132	1500 - 3000	103 - 207
7375	10 - 75	38 - 284	100 - 1000	6.9 - 69
7376	10 - 75	38 - 284	500 - 2000	35 - 138

Pressure Unloaders

Primary pressure control

	Flow F	Flow Range		e Range
Model	gpm	lpm	psi	bar
7583	0.5 - 8	1.9 - 30	250 - 2000	17 - 138
7620	0.5 - 8	1.9 - 30	100 - 3200	6.9 - 220
7693	2.5 - 10.5	9.5 - 40	230 - 2300	16-60
7694	2.5 - 10.5	9.5 - 40	400 - 4050	28 - 280
7537	1 - 21	3.8 - 80	230 - 2600	15.8 - 180
7542	1 - 21	3.8 - 80	800 - 4000	55 - 275
7590	10-52	39 - 197	400 - 2175	30 - 150
7593	10-52	39 - 197	750 - 4050	52 - 279
9950	50 - 120	189 - 450	100 - 2900	6.9 - 200

TECHNOLOGY SPOTLIGHT



CPC Series Regulators (7001-7033, 7375-76) exclusively from Cat Pumps are engineered, built and tested in Minneapolis, MN.

Conical Design Advantages:

- Lowers minimum bypass flow from 10% 5%, optimizing system performance
- · Virtually eliminates cavitation effects across piston and seat, significantly extending life
- Significantly longer service life compared to alternative designs
- Low-pressure override provides smooth and stable operation while reducing wear and energy costs

Accessories

Relief Valves

Primary or Secondary Pressure Control

	Maximum Flow		Pressure Range		
Model	gpm	lpm	psi	bar	
7500S.100	6	23	100 - 2000	6.9 - 138	
7620.100	8.0	30	100 - 3200	6.9 - 220	
7694.100	10.5	40	400 - 4050	28 - 280	
7542.100	21	80	800 - 4000	55 - 275	
7595	53	200	260 - 2600	18 - 180	
9950.100	120	456	100 - 2900	6.9 - 200	

Pop-off Valves

Secondary Pressure Control

	Maximu	ım Flow	Maximum Re	elief Setting
Model	gpm	lpm	psi	bar
33960	6	23	1650	114
33962	6	23	4400	303
9940	25	95	4400	303

Pulsation Dampeners

316 SS Fitting with Carbon Steel Body, Sealed, Fixed Precharge

Model	Maximu gpm	ım Flow Ipm	Pressure psi	Range bar		Volume Cubic Inches	Precharge psi
6026	15	57	300 - 600	20 - 41	NBR	10	250
6028	15	57	600 - 1000	41 - 69	NBR	10	450

316 SS Fitting with Carbon Steel Body, Adjustable Precharge, Rechargeable

Model	Maximı gpm	ım Flow Ipm	Pressure psi	e Range bar	Bladder Material	Volume Cubic Inches	Precharge psi
6029	15	57	100 - 3000	6.9 - 207	NBR	10	450
6018	40	151	100 - 3000	6.9 - 207	NBR	45	450
6015	70	265	100 - 1500	6.9 - 103	NBR	120	450



33960
9940

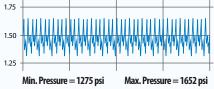


Suppressing Pressure Spikes

Decreased Wear Means Fewer Repairs and More Uptime

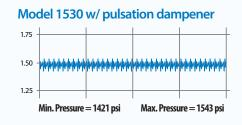
Due to the design of positive displacement pumps, small pressure spikes are caused during each rotation. In certain operations, these spikes can cause accelerated wear or damage to the pump or downstream components. The installation of a pulsation dampener is your best safeguard against premature wear.





Pulsation Dampener Benefits:

- · Protects downstream components (regulator, unloader, relief valve)
- Produces smooth, consistent flow
- Reduces water hammer
- Improved performance at low rpm



Accessories







Pressure Gauges Glycerine filled for consistent and accurate readings

Model	Maximum	Pressure	Fitting	Port	
Model	psi	bar	Fitting	FUIL	
6086	1500	103	Brass	1/4" NPT(M)	
6088	3000	207	Brass	1/4" NPT(M)	
6089	6000	415	Brass	1/4" NPT(M)	

Inlet Filters

Clear Nylon Body

Model	Nodel Suction/ Pressurized Flow gpm lpm		Sc	reen	Pc	orts
woder			Mesh	Material	Inlet	Discharge
7104.4	6/10	23/38	80	S	1/2" NPT(F)	1/2" NPT(F)
7105.5	15/20	57/76	80	S	3/4" NPT(F)	3/4" NPT(F)
7106.6	20/25	76/95	80	S	1" NPT(F)	1" NPT(F)
7107.7	35/50	133/189	80	S	1-1/4" NPT(F)	1-1/4" NPT(F)
7108.8	60/75	227/284	80	S	1-1/2" NPT(F)	1-1/2" NPT(F)

Inlet Pressure Regulators

Stainless Steel – Adjustable

Model	Maximum Flow		Inlet Pressure		Outlet Pressure		Ports	
	gpm	lpm	psi	bar	psi	bar	Inlet	Outlet
7SS075	0-12	0-45	350	24	15 - 85	1.03 - 5.86	3/4" NPT(F)	3/4" NPT(F)
7SS100	0 - 20	0-76	350	24	15 - 85	1.03 - 5.86	1" NPT(F)	1" NPT(F)
7SS150	0 - 50	0 - 189	350	24	15 - 85	1.03 - 5.86	1-1/2" NPT(F)	1-1/2" NPT(F)
7SS200	0-75	0-284	350	24	15-85	1.03 - 5.86	2" NPT(F)	2" NPT(F)



Shut-off and Weep Guns

Brass (internal body)

Model	Maximum Flow		Maximum	n Pressure	Туре	Ports	
	gpm	lpm	psi	bar	туре	Inlet	Discharge
76165	8	30	4000	275	Shut-off	3/8" NPT(F)	1/4" NPT(F)
76168	8	30	4000	275	Weep	3/8" NPT(F)	1/4" NPT(F)
36140	10.5	40	5000	345	Shut-off	3/8" NPT(F)	1/4" NPT(F)
36141	10.5	40	5000	345	Weep	3/8" NPT(F)	1/4" NPT(F)
39415	32	121	1750	120	Shut-off	1/2" BSP(F)	1/2" BSP(F)
39420	53	200	2900	200	Shut-off	3/4" BSP(F)	1/2" BSP(F)

K-Series Pumps

K-Series Centrifugal Pumps

Submersible, End-Suction and Multistage

Model	Flow	Range	Pressure Range		Horse Power
Model	gpm	lpm	psi	bar	Range
Submersible Pumps - 1K and 2K Series	5 - 180	19 - 681	2.2 - 32	5 - 74	⅓ -2HP
End Suction, Single Stage Pumps - 3K Series	5.5 - 90	21 - 340	10-63	23 - 145	⅓ - 5 HP
End Suction, Two Stage Pumps - 3K Series	5.5 - 66	21 - 250	42 - 106	98 - 245	2 - 5 HP
End Suction, Single Stage Pumps - 4K Series	13 - 380	49 - 1438	3.5 - 108	8 - 250	1 - 15 HP
Vertical Multi-Stage Pump - 8K Series	3 - 390	11 - 1476	10 - 402	24 - 930	1⁄2 - 50 HP

More Solutions for Pumping Needs

The K-Series pumps offer solutions for many high flow, low pressure industrial pumping needs, whether it is the pumping of fresh water, semi-dirty water or liquids with some suspended solids.

There are over 100 models to choose from including options for manual or automatic, single or three phase, TEFC or open-drip. Centrifugal pumps are available with optional chemical resistant or high temperature seals and flanged or standard NPT fittings. Both pump kits or motorized units are available.

Benefits

The K-series submersible, endsuction and multistage centrifugal pumps are built of stainless steel for long lasting performance and corrosion resistance. These high quality components offer a stronger, lighter weight and more durable pump than the conventional cast iron pumps.

A special technology has been developed to pressure bulge form the stainless steel components for these pumps. The result of this new process is superior quality, greater strength, increased efficiencies, lighter weight, continuous-duty performance and exceptional value.



Online Service and Support Videos

Cat Pumps offers a variety of training and support services to our sales partners and customers. High-pressure systems require special attention to achieve safe and reliable operation. Optimum performance of the pump depends upon the entire system, determined by proper design, component selection, installation, and maintenance of the pump as well as system accessories. With proper design, installation, and care, high-pressure pumps and systems from Cat Pumps can provide thousands of hours of trouble-free service.

Service Videos

Learn how to service seal and valve kits in these authorized Cat Pumps videos, hosted on Cat Pumps YouTube channel and website. Find them at these links:

www.catpumps.com/service

www.catpumps/youtube

SERVICING THE SEALS



Informative "Whiteboard Sessions" videos cover a variety of technical topics in short and easy-to-comprehend lessons conducted by Cat Pumps engineering. Find them at these links:

www.catpumps.com/whiteboard-sessions.asp www.catpumps/youtube



Protect Your Business Investment with Cat Pumps



Business owners, managers, and operators understand the value of being open and ready for business. They realize the consequences of lost production and missed schedules. Business reputations are made on reliability and performance. That is why Cat Pumps never compromises on quality. Our customers trust our products to keep their businesses running.

Cat Pumps remains firmly committed to its original mission and one that accounts for being the worldwide leader in high-pressure pumps and systems:

"It is the mission of Cat Pumps to manufacture the longest-lasting, most dependable high-pressure pumps possible and back them with outstanding service and availability from stock."



Serving Car Washes for Over 50 Years

In 1966, an engineer named William Bruggeman set off on a project to solve a problem that had been plaguing the highpressure pump industry for years — unreliable performance and costly breakdowns. After two years of development and testing, the result was the revolutionary Uniflow™ pump design.


In 1968, William Bruggeman took his revolutionary design to the vehicle wash market with the model 400 piston pump. He named his new company "Cat Pumps," which was a reflection of the incredibly long service life, earning the reputation as the "Pumps with Nine Lives." Building on this foundation, Cat Pumps quickly grew into the leading carwash supplier in North America.

To meet the growing demand for the emerging carwash market in Europe, Cat Pumps opened its first international branch location in Belgium in 1972. This new office offered sales, technical and service support, and a full line of Cat Pumps inventory. Branch offices in Germany and England soon followed, with an international group being established in its Minnesota-based corporate office.

Today, Cat Pumps are in use in thousands of applications around the globe. The Cat Pumps product line has grown to include over 1,000 pump models, reaching flow capabilities to 240 gpm and pressure capabilities to 10,000 psi.



Founder William Bruggeman, 1968



ABOUT CAT PUMPS

Proven Quality, Customer Focused

Cat Pumps is the world leader in the design, manufacture and marketing of the most dependable high-pressure positive displacement reciprocating triplex pumps and systems in the market. Our mission to exceed customer expectations for quality, reliability, availability, delivery, technical expertise and aftermarket support to assure the best value in all the industries served.

LOCATIONS

Worldwide Headquarters

Cat Pumps

1681 94th Lane Northeast Minneapolis, MN 55449 USA

P: 763-780-5440 F: 763-780-2958 techsupport@catpumps.com www.catpumps.com

Territories Served U.S., Canada

International Division

P: 763-780-5440 F: 763-785-4329 intlsales@catpumps.com www.catpumps.com

Territories Served

Africa, Asia, Australia, Central and South America, Mexico, Middle East, New Zealand, Turkey

Cat Pumps International N.V.

Heiveldekens 6A 2550 Kontich Belgium

P: 32 3 450 71 50 F: 32 3 450 71 51 cpi@catpumps.be www.catpumps.be

Territories Served

Western Europe (except U.K., Germany, and Austria)

SALES, DISTRIBUTION, SERVICE

Call today for product and application assistance. 763-780-5440 or visit us at www.catpumps.com

Cat Pump (U.K.) Ltd. 1 Fleet Business Park, Sandy Lane Church Crookham FLEET, Hampshire GU52 8BF England

P: +44 1252 622031 F: +44 1252 626655 sales@catpumps.co.uk technical@catpumps.co.uk www.catpumps.co.uk

Territories Served U.K. and Ireland

Cat Pumps Deutschland GmbH

Buchwiesse 2, D-65510 Idstein Germany

P: +49 6126 9303 0 F: +49 6126 9303 33 catpumps@t-online.de www.catpumps.de

Territories Served

Austria, Commonwealth of Independent States (CIS), Germany and Eastern Europe



CAT PUMPS

1681 - 94TH LANE N.E. MINNEAPOLIS, MN 55449-4324 PHONE (763) 780-5440 — FAX (763) 780-2958 e-mail: info@catpumps.com www.catpumps.com